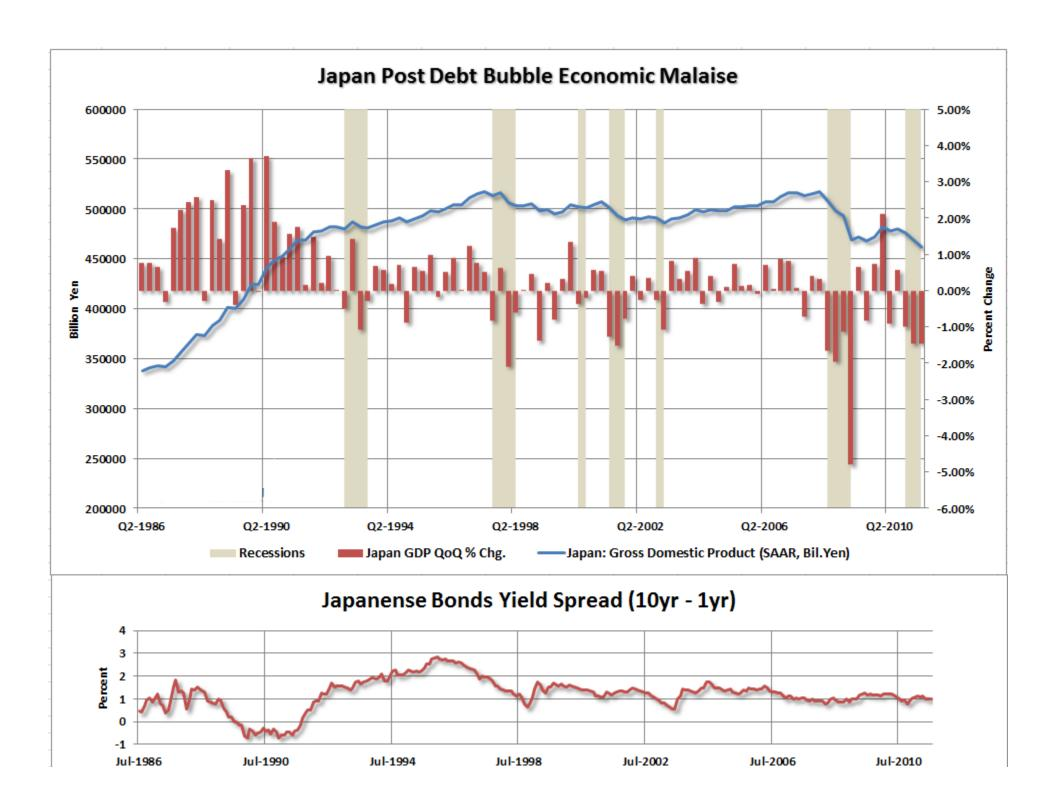
International Economics Fall 2011 Exchange Rate Determination, Part 1

Paul Deng Sept. 27/29, 2011





Today's Plan

- Connecting money and interest rates to exchange rates
- Dornbusch "overshooting model



Money, Interest Rates and ER

- We first analyze how interest rates are determined by money demand and supply
- Then, we connect money market and FX market (and exchange rates) through interest rates



Aggregate Money Demand

The aggregate demand of money can be expressed as:

$$M^d = P \times L(R, Y)$$

where:

P is the price level

Y is real national income

R is a measure of interest rates on non-monetary assets

L(R, Y) is the aggregate demand of real monetary assets

P ↑ → the same transaction requires more money, so money demand increases ↑

R ↑ → money demand falls ↓

Y ↑ → more goods and services, more transactions, money demand rises ↑



Interest Rate and Money Demand

- Everything being equal, a rise in the interest rate causes money demand to fall
 - □ higher interest rate → higher return for non-money assets
 - in other words, with higher interest rate, the opportunity cost of holding money increases
 - ☐ Then people will choose to hold less (cash) money

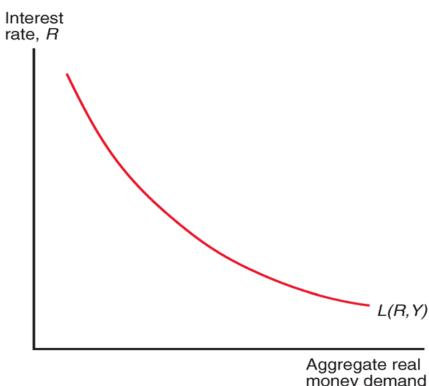


Aggregate Money Demand

Alternatively, we can write:

$$M^d/P = L(R, Y)$$

M^d/P is **real** money demand, and it is a function of output and interest rates.

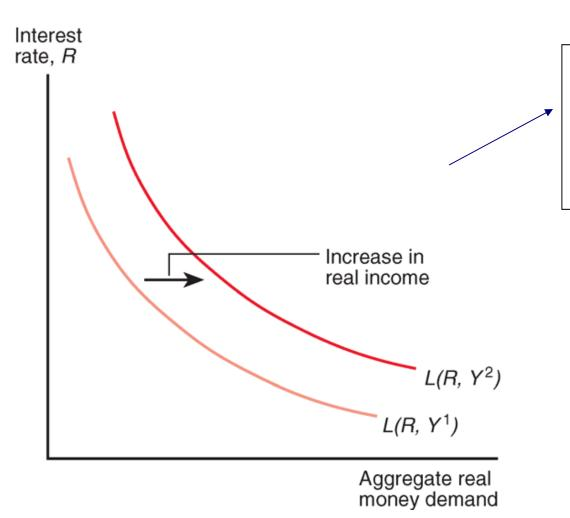


money demand

For a given level of income, real money demand decreases as the interest rate increases.

Ŋ.

Aggregate Money Demand



When output increases, real money demand increases at every interest rate, resulting in demand curve shifting outward.



Aggregate Money Supply

- Money supply is fixed in a sense that it's set by the US Federal Reserve System, or by central banks in other countries.
- The central bank of European Union is called European Central Bank, or ECB for short.
- Note that monetary base (M_b) and money supply (M_s) are different concepts. They are related through the following equation:

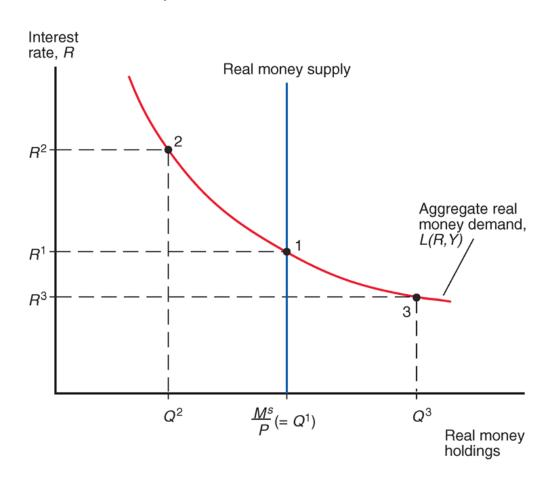
$$Ms = Mb * V$$

(V is money velocity, sometimes also called money multiplier)

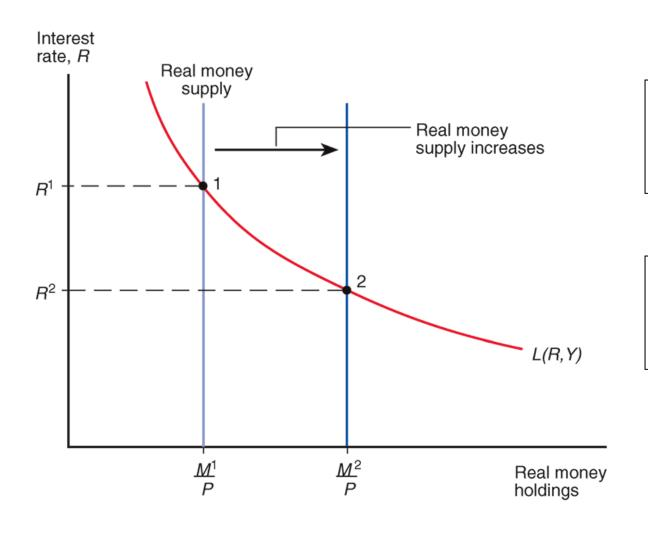
M

Equilibrium in the Money Market

When money market clears, we have Ms = Md



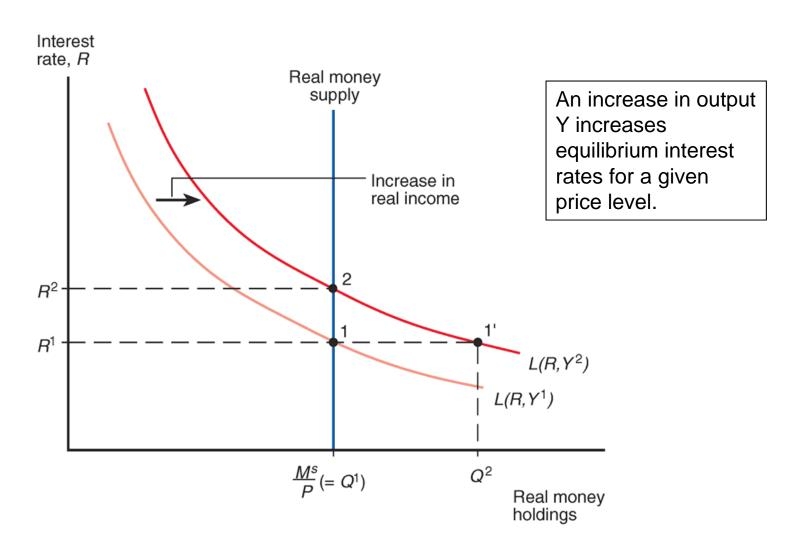
Equilibrium in the Money Market



An increase in the money supply lowers the interest rate for a given price level.

A decrease in the money supply raises the interest rate for a given price level.

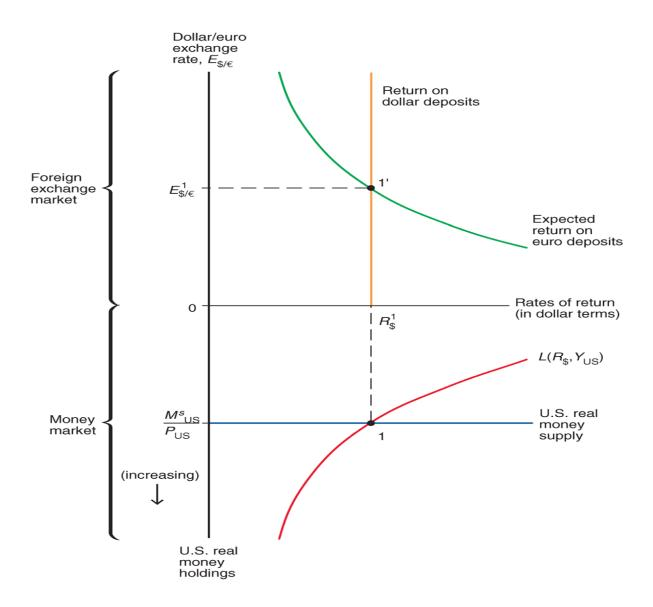
Equilibrium in the Money Market



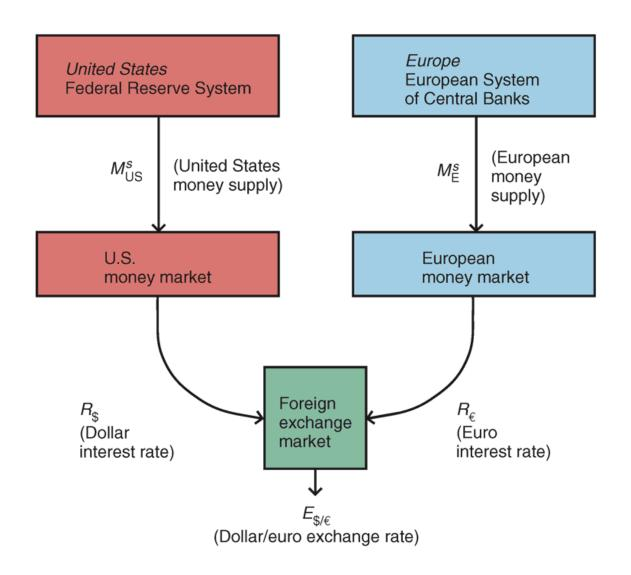
M

Money Market - FX Market Linkage

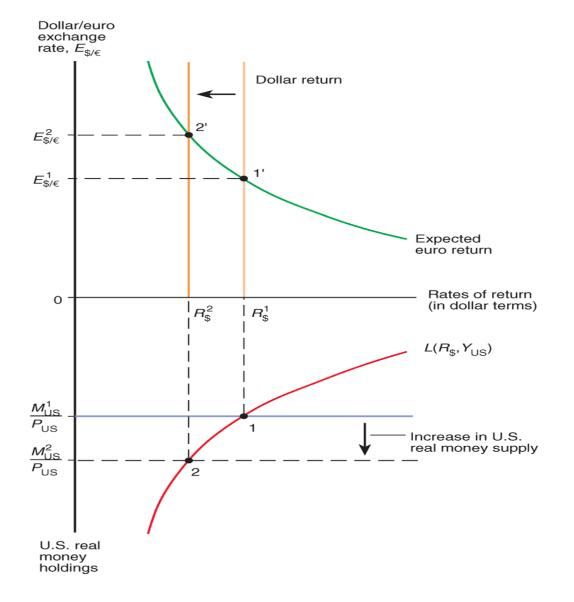
→ By combining equilibrium under UIP and equilibrium in money market, we establish a link between money and exchange rates.



Money - Exchange Rate Linkage

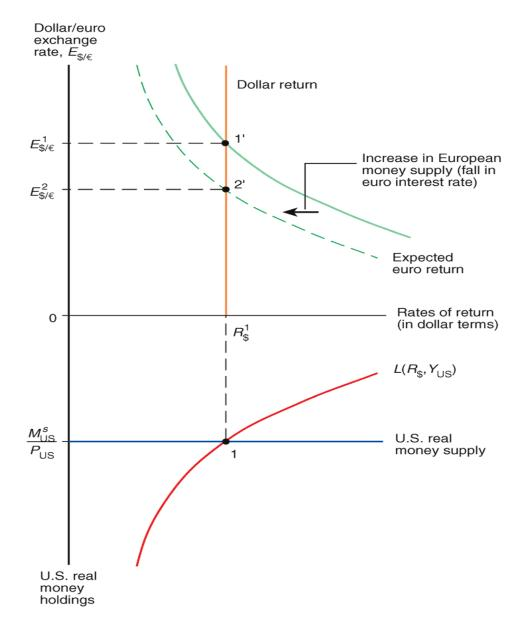


How US Money Supply Affects E\$∕€



- Increase of US money supply drives down US interest rate (1→2) and R\$1 to R\$2.
- The lower US interest rate corresponds to point 2' in the upper half of the graph. So exchange rate moves from 1'→ 2', resulting in a depreciation of the US dollar.
- •So in short, increase of US money supply corresponds to a deprecation of US dollar.

How European Money Supply Affects *E*\$∕€



- Increase of European money supply drives down Euro interest rate.
- Lower euro interest rates means lower expected return for the euro, thus shifting the expected return curve (in green) inward.
- On the graph, this shift results in a move from 1'→2', meaning a depreciation of euro against US dollar (or US dollar appreciation)
- So in short, increase of European money supply corresponds to a deprecation of Euro.



Change of Money Supply and ER

- We've had:
 - □ Increase of US money supply → depreciation of US dollar
 - □ Increase of European money supply → depreciation of Euro
- In general -
 - An <u>increase</u> of a country's money supply <u>depreciates</u> its own currency
 - An <u>decrease</u> of a country's money supply <u>appreciates</u> its own currency
 - □ Of course, as usual, everything else being equal.
 - □ Note: this is a very important relationship. You should spill this out like 1+1=2.



Money Demand, Liquidity and ER

Let's first rewrite the previous real money demand equation:

$$M^d/P = L(R, Y, \varepsilon)$$

 ε is a shock, for example, financial crisis, during which everybody tends to sell riskier assets and switch to the safest assets.

US Dollar or US-dollar denominated assets can provide such safe haven, or perceived by investors in reality.

When this happens, real demand of USD will surge even without change of R or Y.

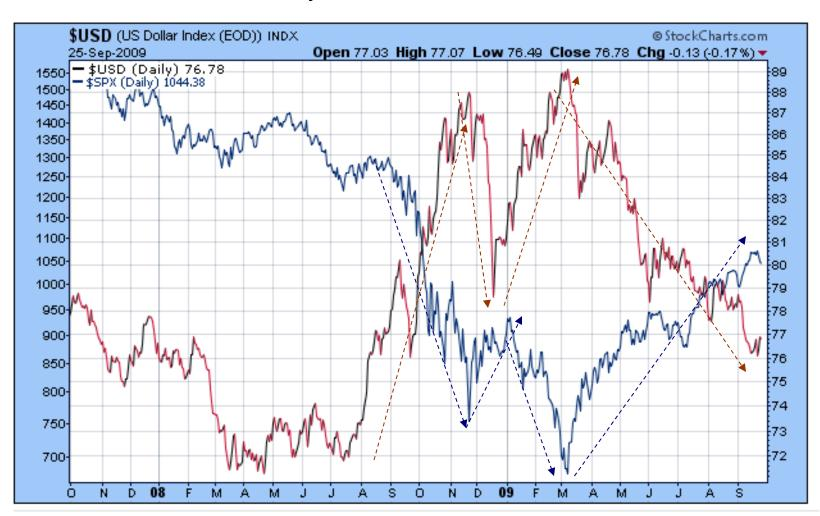
An increase of USD demand will of course drive up the value of USD, i.e., appreciation of the dollar.

US Dollar Behavior During Recent Financial Crisis



US Dollar During Financial Crisis

currency market vs. stock market





→ What to take away?

- Interest parity condition connects interest rates with exchange rates. The currency risk involved originated from the uncertainties in the future, i.e., the uncertainty in $E_{\$/\epsilon}^e$. This is the source of **currency risk**.
- In reality, currencies, like any financial assets, also have liquidity risk --- as investors, you want to hold your assets denominated in a currency so that you can sell it anytime you want, especially in time of crisis. If you can't sell, you are in big trouble.
- US dollar is the world's most liquid paper currency, and also the most desired reserve currency – or shall we call it "the least ugly paper currency"?
- During the panic of 2008, US dollar was widely perceived as the "safe haven", so whenever the market was in turmoil, everyone was buying US dollar and selling other currencies, we call this phenomenon, "flight to quality". Ironically, US economy dragged the world economy down, but the US dollar appreciated most sharply at the peak of the financial crisis.



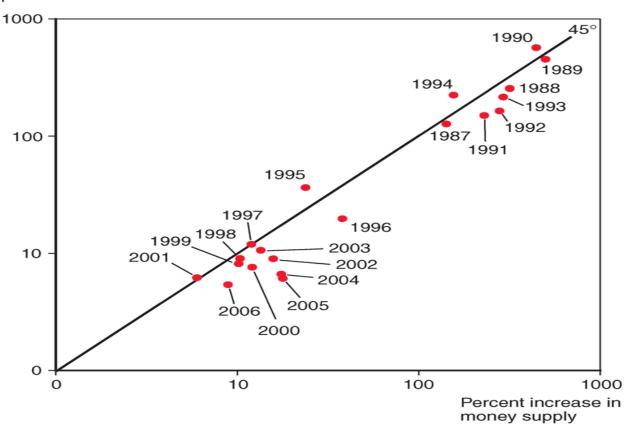
In the Long Run...

- We previously analyzed the short run effect of money supply, where price does not change, or changes very slowly, the so-called shortrun price stickiness.
- In the long run, according to the following equation, $M^s = M^d = Px$ $L(R, Y) \rightarrow P = M^s/L(R, Y)$. We get:
 - everything being equal, an increase in money supply causes proportional increase in the price level
 - \rightarrow according to equation $M^s/P = L(R, Y)$, in the long run, a change in money supply will be just offset by equal proportion of price change, so change of money supply will have no effect on the long run values of interest rate, R or real output Y.
- A legitimate question to ask is, "How long is long run?"

10

Empirical Evidence on the Long-run Relationship between Money Supply and Price Levels





Source: IMF, *World Economic Outlook*, various issues. Regional aggregates are weighted by shares of dollar GDP in total regional dollar GDP.



Money-Exchange Rate Linkage in the Long Run

- Price levels increase proportionally with increase of money supply in the long run
- Now the domestic money becomes less valuable because it can only buy less of goods and services than before
- So a permanent <u>increase</u> of a country's money supply causes a proportional long-run <u>depreciation</u> of its currency against foreign currencies, and vice versa.

M

Dornbusch Overshooting Model

Overview

- □ Probably the most important economic model in FX
- It explains the inflation and exchange rate dynamics ("dynamics" in economics often means it involves different time periods).
- □ It also helps to explain why exchange rate is much more volatile than the actual price changes.

Definition

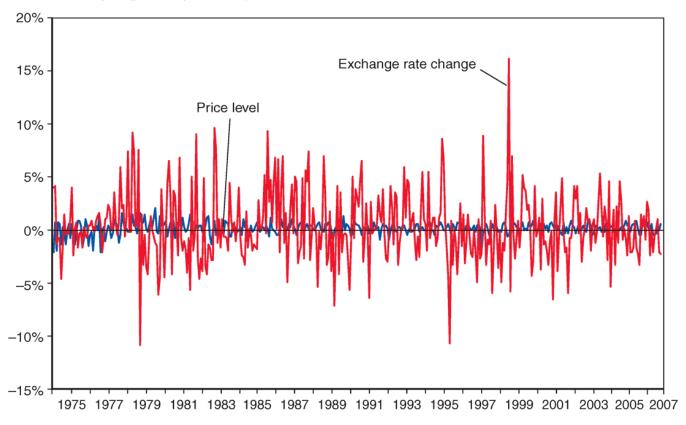
- The exchange rate is said to overshoot when its immediate short-run response to a change, say, money supply, is greater than its long-run response.
- Overshooting is predicted to occur when monetary policy has an immediate effect on interest rates, but <u>not on prices</u>.
- Implicitly, we will have two stages in the moves of ER:
 - First stage: overshooting
 - Second stage: adjusting back to normal



Why exchange rate is so volatile?

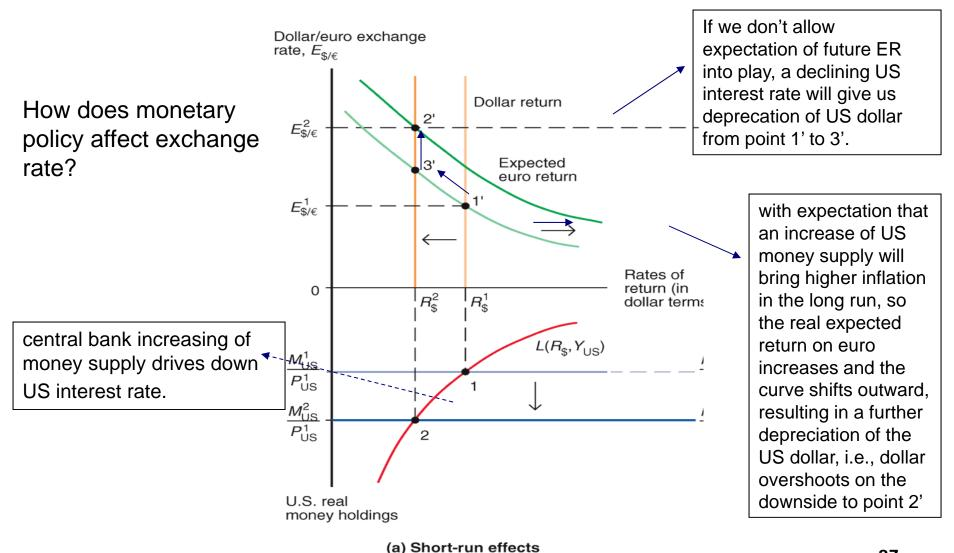
Month-to-Month Changes of the Dollar/Yen Exchange Rate vs. the M-o-M change of the U.S./Japan Price Level Ratio, 1974–2007

Changes in exchange rates and price level ratios—U.S./Japan (percent per month)

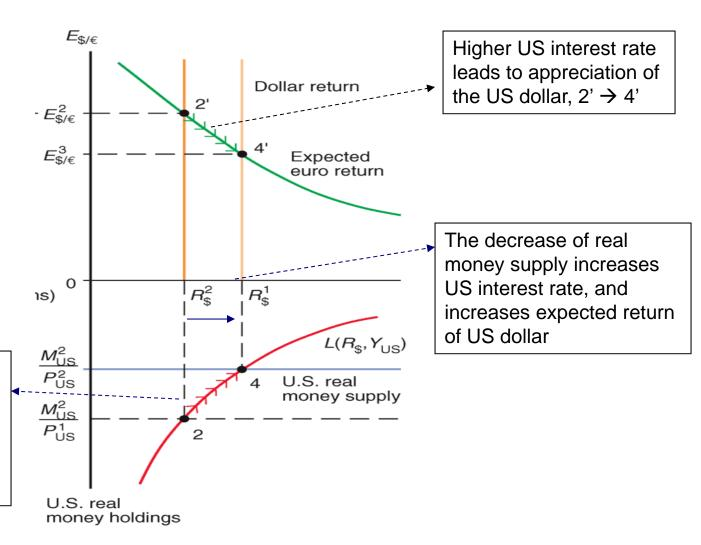


- → the change of ER is much bigger than the change of price levels.
- → This was the main motivation behind the Dornbusch overshooting model

Dornbusch Overshooting Model



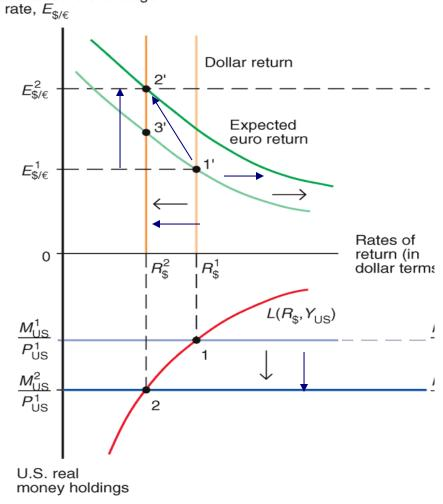
Dornbusch Overshooting Model



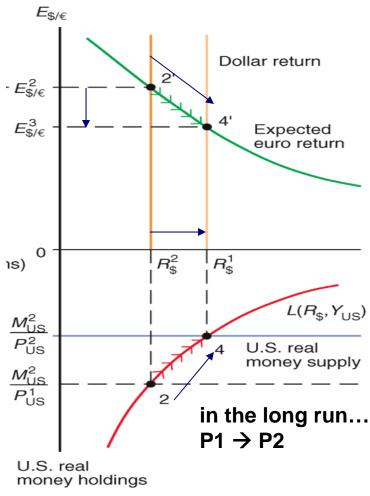
In the long run, price adjusts: it increases after an increasing money supply. This results in a decrease of real money supply.

Dornbusch Overshooting Model





(a) Short-run effects



(b) Adjustment to long-run equilibrium



Summary of the Overshooting Model

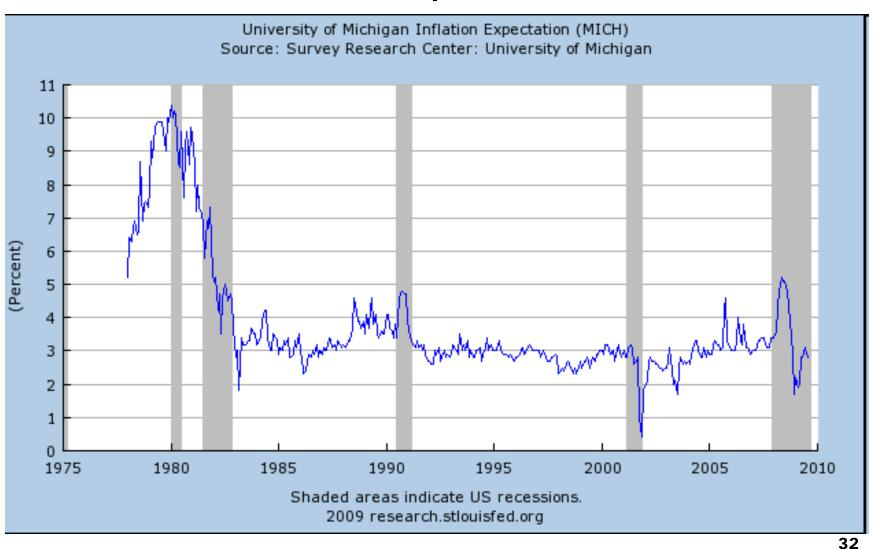
- Two key points:
 - □ Inflation Expectation matters
 - The overshooting of ER reflects market's expectation of a future event – price increases or inflation.
 - Market tends to move well ahead of the actual event. It's largely driven by expectations, if not speculations.
 - □ The dynamic change from short-run price rigidity (or stickiness) to the price flexibility in the long-run
 - When price increase finally arrives, the overshot ER adjusts back to normal level.



Case Study: Inflation and Currency Move

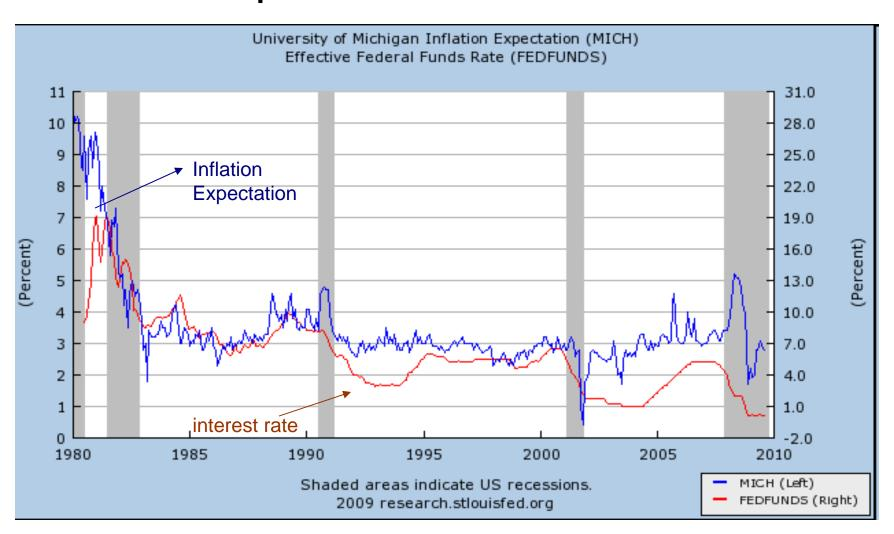
- In the overshooting model, expectation of higher inflation in the future leads to currency depreciation. But in some cases, higher inflation leads to currency appreciation (read the case study on p. 375). Why?
- This is because we haven't dealt with the potential reactions of central banks to higher inflation. Currency movement also depends on market's expectation on how central banks will react to a rising inflation.
- In modern economy, different central banks react to inflation quite differently:
 - The Fed of the US
 - □ ECB of European Union
 - Central Bank of New Zealand
 - □ Majority of developing countries
- If central bank is perceived as a credible inflation fighter, it will raise interest rate to keep inflation in check. The rise of the country's interest rate will push up the return of its currency, resulting in an appreciation against other currencies.

More on Inflation Expectation



Ŋ.

Inflation Expectation and Interest Rate





Where to find exchange rate data?

FRED database http://research.stlouisfed.org/fred2/categories/15

Pacific Exchange Rate Service: http://fx.sauder.ubc.ca/



For the next class...

■ Please find required readings from course website